RESIDENCE D5



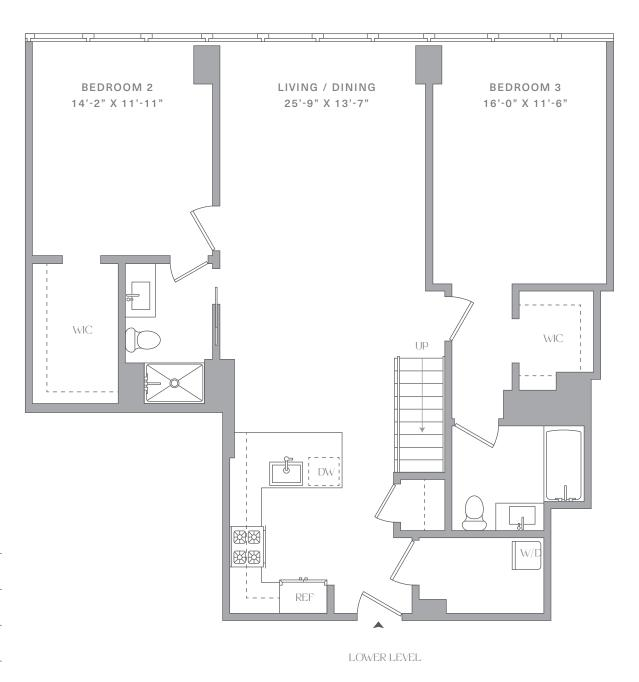
DUPLEX - 25TH - 26TH FLOORS

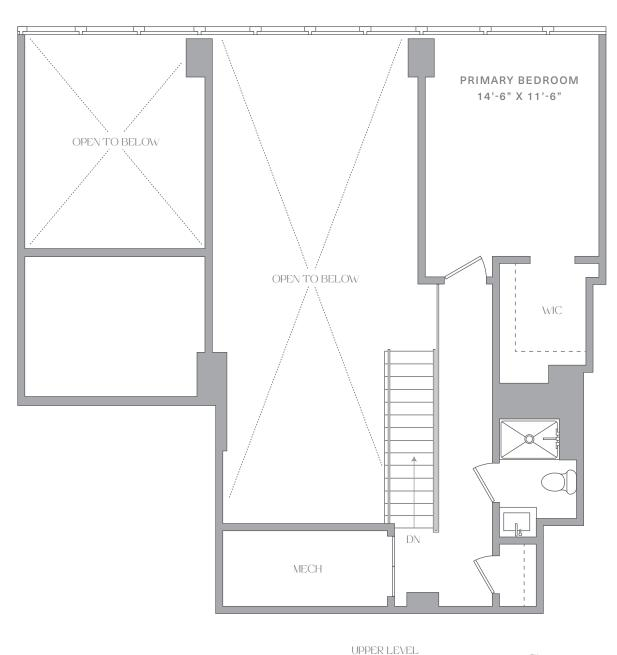
3 BEDROOM - 3 BATHROOM 1,616 INTERIOR SQ. FT.

RESIDENCE FEATURES

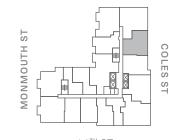
- White Maple 8' Entrance Doors
- 10' to 13'-8" High Loft Like Ceilings
- Expansive Windows with Sound Insulating Glass
- Floor to Ceiling Windows in Many Apartments
- Thermostatically Controlled Focused Air Heating and Air Conditioning with Aerus Air Scrubber Specialty Filtration System
- Solar Shades in Each Bedroom
- Exposed Spiral Duct Work

NOTES						









 15^{TH} ST